

Research article

Available online www.ijsrr.org ISSN: 2279–0543

International Journal of Scientific Research and Reviews

One pot Synthesis and Antibacterial Activity of Substituted Benzothiazolyl Acetamide

Chidrawar Anil^{*}

P.G. Department of Chemistry, A. V. Education Society's, Degloor College, Degloor Dist. Nanded. Maharashtra (India) Pin-431717. Mobile No. 9423140093 *Email: anilchidrawar74@gmail.com*

ABSTRACT

Substituted benzothiazoles have received considerable attention during last two decades as they are endowed with the variety of biological activities and have the wide range of therapeutic properties. A literature survey indicates that benzothiazole derivatives possess different pharmacological and biological activities; which of most potent activity is anti-bacterial activity.

2-chloroacetyl amino-6-substituted benzothiazole and pyridine was dissolved properly then added a solution of 2-hydrazino benzothiazole in pyridine and refluxed for 5 hours to give 2- [2-(1,3-benzothiazol-2-yl) hydrazino] -N-(6-substituted-1,3-benzothiazol-2-yl) acetamide. The newly synthesized compounds were characterized by elemental analysis and spectral data.

KEYWORDS; 2-chloroacetyl amino-6-substituted benzothiazole, pyridine, 2-hydrazino

benzothiazole.

*Corresponding author

Anil Chidrawar

P.G. Department of Chemistry, A. V. Education Society's, Degloor College, Degloor

Dist. Nanded. Maharashtra (India) Pin-431717.

Mobile No. 9423140093 Email: anilchidrawar74@gmail.com

INTRODUCTION

Benzothiazole derivatives are an important class of heterocyclic compounds that exhibit a wide range of biological properties in medicinal and agricultural chemistry¹⁻⁵. Further industrial applications as antioxidants, vulcanization accelerators and a dopant in a light emitting organic electroluminescent devices⁶ have also been reported. Many reports have appeared in the literature describing the formation of benzothiazoles via one of the two major routes. The most commonly used method involves the condensation of o-aminothiophenols with substituted nitriles, aldehydes, carboxylic acids, acyl chlorides, or esters in the presence of a catalyst such as p-toluenesulfonic acid (PTSA) in an organic solvent⁷⁻¹⁴. Another route is based on oxidative cyclization of thiobenzanilides using various oxidants¹⁵.

However, these methodologies suffer from one or more disadvantages, such as tedious workup, high temperature, prolonged reaction time, and toxic organic solvents such as DMF and DMSO. Carrying out organic reactions in water has become highly desirable in recent years to meet environmental considerations. The use of water as a sole medium of organic reactions would greatly contribute to the development of environmentally friendly processes. It would be even more desirable to carry out catalytic organic reactions in water, which normally require delicate reaction conditions in order for the catalyst to be stable and yet reactive.

Substituted benzothiazole is an important class of heterocyclic compounds that exhibits a wide range of biological properties such as inhibitors of stearoyl-coenzyme desaturase, antitumor¹⁶⁻¹⁸, antimicrobial¹⁹, LTD₄ receptor antagonist²⁰, etc. For example, the investigations of benzothiazole as a key pharmacore led to Merck investigational new drugs such as the orexin receptor antagonist and the Gram-positive selective antibacterial.

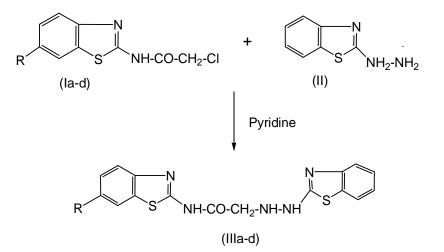
In view of these reported biological activities of this system, synthesis of such condensed system has attracted much attention in recent years. In this note, we report one pot synthesis of 2-[2-(1,3-benzothiazol-2-yl)hydrazino]-*N*-(6-substituted-1,3 -benzothiazol 2-yl)acetamide.

EXPERIMENTAL

Melting points were determined in open capillary tube and were uncorrected. IR spectra were detected by using potassium bromide pellets technique, ¹H NMR spectra were recorded on AVANCE 300 MHz Spectrometer in DMSO by using TMS. Mass spectra were detected by using FT VG-7070 H Mass Spectrometer. All the reactions were monitored by TLC.

The *in vitro* activities of the synthesized compound for tuberculosis inhibition against the *Mycobacterium tuberculosis* H37Rv (ATCC27294) strain were performed using the microplate Alomar blue assay (MABA) 24 method at TAACF. Compounds exhibiting fluorescence are tested in a BACTEC-460 radiometric system25, 26 and/or broth microdilution assay. The activities are expressed as minimum inhibitory concentration (MIC, μ g/mL). Compounds demonstrating at least 90% inhibition were retested at lower concentrations to determine the actual MIC, a value defined as the lowest concentration inhibiting \approx 90% of the inoculums relative to the control.

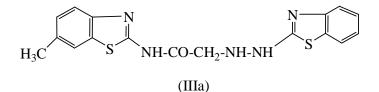
MATERIALS AND METHODS



General Procedure

1) Preparation of 2-[2-(1,3-benzothiazol-2-yl)hydrazino]-N-(6-methyl- 1,3- benzothiazol-2-yl) acetamide (IIIa):

A mixture of 2-chloroacetyl amino-6-methyl benzothiazole (0.1mole) and pyridine was dissolved properly then added to the RB flask containing a solution of 2-hydrazino benzothiazole (0.1 moles) in pyridine and refluxed for 5 hours. After completion of the reaction, it was cooled to room temperature, filtered and dried. The product was recrystallized from alcohol.

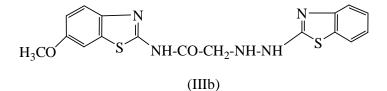


Yield : 52 %, IR:(KBr/cm⁻¹) : 3410, 3280 & 3320 (-NH), 1670 (CO), ¹H-NMR: (DMSO): δ 2.35 (s 3H CH₃), δ 2.40 (s 2H CH₂), δ 4.05 (s 1H -NH), δ 4.10 (s 1H -NH), δ 4.15 (s 1H -NH), δ

6.95 (d 3H Ar-H), δ 8.12 (d 2H Ar-H), δ 8.22 (d 2H Ar-H), EI-MS: (m/z:RA%): 370 (M+1), Elemental analysis : C₁₇H₁₅N₅OS₂, Calculated: (%) C 55.26, H 4.09, N 18.96, O 4.33, S 17.36 Found (%) : C 55.20, H 4.01, N 18.88, O 4.31, S 17.32

2) Preparation of 2-[2-(1,3-benzothiazol-2-yl)hydrazino]-N-(6-methoxy-1,3-benzothiazol-2-yl) acetamide (IIIb):

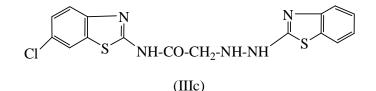
A mixture of 2-chloroacetyl amino-6-methoxy benzothiazole (0.1 mole) and pyridine was dissolved properly then added to the RB flask containing a solution of 2-hydrazino benzothiazole (0.1 mole) in pyridine and refluxed for 5 hours. After completion of the reaction, it was cooled to room temperature, filtered and dried. The product was recrystallized from alcohol.



Yield : 61 %, IR:(KBr/cm⁻¹) : 3400, 3410 & 3425 (-NH), 1672 (CO), ¹H-NMR: (DMSO): δ 3.73 (s 3H OCH₃), δ 2.45 (s 2H CH₂), δ 4.00 (s 1H -NH), δ 4.05 (s 1H -NH), δ 4.10 (s 1H -NH), δ 7.53 (d 3H Ar-H), δ 8.10 (d 2H Ar-H), δ 8.17 (d 2H Ar-H), EI-MS: (m/z:RA%): 386 (M+1), Elemental analysis : C₁₇H₁₅N₅O₂S₂, Calculated: (%) C 52.97, H 3.92, N 17.00, O 8.30, S 16.64 Found (%) : C 52.95, H 3.90, N 16.90, O 8.24, S 16.61

3) Preparation of 2-[2-(1,3-benzothiazol-2-yl)hydrazino]-N-(6-chloro-1,3-benzo thiazol-2-yl) acetamide (IIIc):

A mixture of 2-chloroacetyl amino-6-chloro benzothiazole (0.1 mole) and pyridine was dissolved properly then added to the RB flask containing a solution of 2-hydrazino benzothiazole (0.1 mole) in pyridine and refluxed for 5 hours. After completion of the reaction, it was cooled to room temperature, filtered and dried. The product was recrystallized from alcohol.

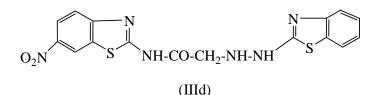


Yield : 54 %, IR:(KBr/cm⁻¹) : 3390, 3415 & 3420 (-NH), 1700 (CO), ¹H-NMR: (DMSO): δ 2.78 (s 2H CH₂), δ 4.01 (s 1H -NH), δ 4.05 (s 1H -NH), δ 4.12 (s 1H -NH), δ 7.80 (d 3H Ar-H), δ 7.55 (d 2H Ar-H), δ 8.10 (d 2H Ar-H), EI-MS: (m/z:RA%): 390 (M+1), Elemental analysis :

C₁₆H₁₂ClN₅OS₂, Calculated: (%) C 49.29, H 3.10, Cl 9.09, N 17.96, O 4.10, S 16.45 Found (%) : C 49.25, H 3.07, Cl 9.06, N 17.90, O 4.08, S 16.41

4) Preparation of 2-[2-(1,3-benzothiazol-2-yl)hydrazino]-N-(6-nitro-1,3-benzo thiazol-2-yl) acetamide (IIId):

A mixture of 2-chloroacetyl amino-6-nitro benzothiazole (0.1 mole) and pyridine was dissolved properly then added to the RB flask containing a solution of 2-hydrazino benzothiazole (0.1 mole) in pyridine and refluxed for 5 hours. After completion of the reaction, it was cooled to room temperature, filtered and dried. The product was recrystallized from alcohol.



Yield : 51 %, IR:(KBr/cm⁻¹) : 3395, 3410 & 3417 (-NH), 1710 (CO), 1560 and 1332 (-NO₂), ¹H-NMR: (DMSO): δ 2.80 (s 2H CH₂), δ 4.00 (s 1H -NH), δ 4.05 (s 1H -NH), δ 4.10 (s 1H -NH), δ 8.50 (d 3H Ar-H), δ 7.60 (d 2H Ar-H), δ 8.45 (d 2H Ar-H), EI-MS: (m/z:RA%): 401 (M+1), Elemental analysis : C₁₆H₁₂N₆O₃S₂, Calculated: (%) C 47.99, H 3.02, N 20.99, O 11.99, S 16.02 Found (%) : C 47.95, H 3.00, N 20.96, O 11.97, S 16.00

RESULTS AND DISCUSSION

All the synthesized compounds were screened for antibacterial activity studies at a concentration of 50 μ g /ml & 100 μ g /ml using DMSO as a control against Aspergillus Niger and Penicillium sp species by well diffusion method on nutrient agar media, Ampicillin 50 μ g /ml & 100 μ g /ml used as standard against Gram positive and Gram-negative bacteria. Compounds IIIa and IIId show good antibacterial activity against Penicillium sp species and compounds IIIb and IIIc shows good antibacterial activity against Aspergillus Niger species.

CONCLUSION

Two moieties are fused and screened for antibacterial studies they showed a broad spectrum of antibacterial activity. They showed good activity against Penicillium sp and Aspergillus Niger species. Newly synthesized compounds are responsible for the antibacterial activity, but it is interesting to note that benzothiazole moieties, when fused with other moieties, showed a broad spectrum antibacterial activity. Hence in search of a new generation of antibiotics, it may be worthwhile to explore the possibility in this area by fusing different moieties and increase potency.

ACKNOWLEDGEMENTS

The authors are thankful to the Director, Indian Institute of Chemical Technology, Hyderabad and the principle Yeshwant College Nanded for providing spectra.

REFERENCES

- Kashiyama E, Hutchinson I, Chua MS, Stinson SF, Phillips LR, Kaur G, Sausville EA, Bradshaw TD, Westwell AD, Stevens MF, Synthesis, metabolic formation and biological properties of the C- and N-oxidation products of antitumor 2-(4-aminophenyl)benzothiazoles, J Med. Chem., 1999; 42(20): 4172-4184.
- Henriksen G, Hauser AI, Westwell AD, Yousefi BH, Schwaiger M, Drzezga A, Wester H-J, Metabolically Stabilized Benzothiazoles for Imaging of Amyloid Plaques, J. Med. Chem., 2007; 50(6): 1087-1089.
- Hutchinson I, Chua MS, Browne HL, Trapani V, Bradshaw TD, Westwell AD, Stevens MF, Synthesis and in vitro biological properties of fluorinated 2-(4-aminophenyl)benzothiazoles, J. Med. Chem., 2001; 44(9): 1446-1455.
- Sato G, Chimoto T, Aoki T, Hosokawa S, Sumigama S, Tsukidate K, Sagami F, Toxicological response of rats to a novel monoamine oxidase type-A inhibitor, J. Toxicol Sci., 1999; 24(3): 165-175.
- 5. Phoon CW, Ng PY, Ting AE, Yeo SL, Sim MM, Biological evaluation of hepatitis C virus helicase inhibitors, Bioorg. Med. Chem. Lett., 2001; 11(13): 1647-1650.
- Zhang XH, Wong OY, Gao ZQ, Lee CS, Kwong HL, Lee ST, Wu SK, A new blue-emitting benzothiazole derivative for organic electroluminescent devices, 2001; Material Science and Engineering, 2001; 85(2): 182-185.
- Cohen Victor, Pourabass S J, Synthesis of some benzimidazole, benzoxazole and benzothiazole derivatives, J. Heterocyclic Chem., 1977; 14(8): 1321-1323.
- 8. Ben-Alloum A, Bakkas S, Soufiaoui M, Nouvelle Voie de Synthèse des 2-Arylbenzothiazoles Transfert d'Electrons Activé par Micro-ondes, Tetrahedron Letters, 1997; 38(36): 6395-6396.
- Abbott A, Bradamante S, Facchetti A, Pagani GA, E–Z Isomerism of Carbanions Substituted by 1,3-Azoles, J. Org. Chem., 2002; 67(16): 5753-5772.
- 10. Rudrawar S, Kondaskar A, Chakraborti AK, Synthesis of 2-substituted Benzothiazole Derivatives and their Antimicrobial Screening, Synthesis, 2005; 15: 2521-2526.

- 11. Shi DF, Bradshaw TD, Wrigley S, McCall CJ, Lelieveld IF, Stevens MF, Synthesis of 2-(4aminophenyl)benzothiazoles and evaluation of their activities against breast cancer cell lines in vitro and in vivo, J. Med. Chem., 1996; 39(17): 3375-3384.
- Chen YX, Qian LF, Zhang W, Han B. Efficient aerobic oxidative synthesis of 2-substituted benzoxazoles, benzothiazoles, and benzimidazoles catalyzed by 4-methoxy-TEMPO, Angew Chem. Int., 2008; 47(48): 9330-9333.
- 13. Chang W-C, Hu AT, Duan JP, Rayabarapu DK, Cheng CH, Color tunable phosphorescent lightemitting diodes based on iridium complexes with substituted 2-phenylbenzothiozoles as the cyclometalated ligands, J. Organometallic Chem., 2004; 689(26): 4882-4888.
- Rostamizadeh S, Housaini S, Microwave-Assisted Preparation of 2-Substituted BenzothiazolesJournal of phosphorus, sulfur and silicon and Related elements, 2006; 180(5): 1321-1326.
- 15. Thiel OR, Bernard C, King T, Dilmeghani-Seran M, Bostick T, Larsen RD, Faul MM, Practical synthesis of a vanilloid receptor-1 antagonist, J. Org. Chem., 2008; 73(9): 3508-3515.
- Bradshaw TD, Wrigley S, Shi DF, Schulz RJ, Paull KD, Stevens M.F, 2-(4-Aminophenyl) benzothiazoles: novel agents with selective profiles of in vitro anti-tumour activity, Br. J. Cancer, 1998; 77(5): 745-752.
- Kashiyama E, Hutchinson I, Chua MS, Stinson SF, Phillips LR, Kaur G, Sausville EA, Bradshaw TD, Westwell AD, Stevens MF, Synthesis, Metabolic Formation and Biological Properties of the C- and N-Oxidation Products of Antitumor 2-(4-Aminophenyl)benzothiazoles, J. Med. Chem., 1999; 42(20): 4172-4184.
- Hutchinson I, Chua MS, Browne HL, Trapani V, Bradshaw TD, Westwell AD, Stevens M.F, Synthesis and in vitro biological properties of fluorinated 2-(4-aminophenyl)benzothiazoles, J. Med. Chem., 2001; 44(9): 1446-1455.
- 19. Palmer PJ, Trigg RB, Warrington JV, Benzothiazolines as antituberculous agents, J. Med. Chem., 1971; 14(3): 248-251.
- 20. Lau CK, Dufresne C, Gareau Y, Zamboni R, Labelle M, Young RN, Metters KM, Rochette C, Sawyer N, Slipetz DM, Charette L, Jones T, McAuliffe M, McFarlane C, Ford-Hutchinson AW, Evolution of a series of non-quinoline leukotriene D₄ receptor antagonist, Bioorg. Med. Chem. letters, 1995; 5(15): 1615-1620.