

Research article

International Journal of Scientific Research and Reviews

Maladaptive Behaviour among Young Larceny Offenders

Hemamalini C.G^{1*}, Murugesan. A² and Lavanya T³

 ^{1*} Department of Psychology, University of Madras and Psychologist, Central Prison II, Puzhal, Chennai, Tamilnadu, India
 ²Dept. Of Criminology, University of Madras and DIG Chennai Range, Prison Head Quarters, Egmore, Chennai,, India
 ³Dept. Of Psychology, University of Madras, Chepauk, Chennai, India

ABSTRACT

Studies suggested that Larceny or theft crime appear fairly common among adolescents and young adults associated with addictive, antisocial and environmental influences. For better insight the Crime needs to be divided into separate behaviour categories and investigated. The objectives of the present study were to determine maladaptive behaviours predominant among young offenders committing theft crimes and to identify familial risk factor for acquiring their maladaptive behaviours. The study comprised a sample of 50 young male adults committed theft crimes in the age group 18 years to 23 years. Purposive sampling technique was used to collect data. Problem Behaviour Survey Schedule (PBSS) was used to study maladaptive behaviours in 11 domains. Percentage analysis was done for domain analysis. The Findings indicate presence of externalizing problem behaviours. The domain analysis, revealed highest frequency and intensity of maladaptive behaviours based on severe and clinical significance, were reported for Antisocial behaviour(70%), Violent -destructive behaviours (60%), Any Others(62%) and Misbehaviour with others(48%). The least number of problem behaviours were reported for temper tantrum and fears. Familial factors were identified using content analysis. The predominant expectations of young offenders from their parents were: love, care and give affectionate, followed by fulfilling their needs; not abuse alcohol and fight, but be responsible role model, guide and friend; to check their maladaptive behaviours through firm parenting and not strict parenting thereby protecting their self-respect. Lack of any of these qualities in their parents could be high risk factors for their maladaptive behaviour.

KEYWORDS; Maladaptive behaviours, Larceny offenders, familial factors

*Corresponding author

Mrs.Hemamalini C.G

PhD.,Research Scholar -Department of Psychology,

University of Madras, Chennai-600 005 and

Psychologist at Central Prison II, Puzhal,

Chennai-600 066, T.N. INDIA

Email:hemamalinibharathi@mail.com, Mobile No- 6381346126

INTRODUCTION

A large epidemiological study of adults found that 11.3% of the general population admitted to having shoplifted in their lifetimes¹. This finding is consistent with estimates by the National Association of Shoplifting Prevention that 1 in 11 (9.1%) people have shoplifted during their lifetime^{.2}. Stealing in adults has been associated with other antisocial behaviors, psychiatric comorbidity (e.g., substance use disorders, pathological gambling, and bipolar disorder), and impaired psychosocial functioning¹.Larceny means the wrongful taking and carrying away of the personal goods of another from his or her possession with intent to convert them to the taker's own use³.One of the major ways that deviant youth become even more deviant is through unrestricted interaction with deviant peers⁴. The habitual thief may appear to suffer from a compulsion 'kleptomania'. He may be seen as resorting to stealing as a way to "feel better" while coping with depressionor adverse circumstances over which he has no control. Perhaps a person steals to boost his self-esteem⁵Socrates says that no one knowingly commits an evilaction, evil is turned into good in the mind. The thief, like the pedophile, who convinces himself the child really wants to make loveto him, convinces himself that he has a right to the object he desires. He needs it more than the other does. It is rightfully his. It is easier to steal from someone who seems well-endowed, has so much more⁶.

Behaviourists believe firmly that all behaviours – whether skill or problem behaviours – both are learned .The maladaptive or problem behaviours are learnt as a function or benefit which the indulger receives through his or her behaviour from the environment.⁷. Some common benefits derived by a person from people or their environment may be tangible reward, attention, praises, edibles, money, preferred activities etc., Sometimes behaviours are learned if it helps them to escape the burden of doing something which they dislike or do not want to perform. Behaviourists strongly believe that appropriate environmental manipulation can indeed alter any or all behaviours⁷.To get better insight the Crime needs to be divided into separate behaviour categories and investigated not as legal abstraction⁸. It is the purpose of the present study to investigate theft as a type of behaviour that presupposes the psychosocial background exhibiting a syndrome that is different from other antisocial acts.

METHODOLOGY

Objectives

The objectives of the present study were (i) to determine the maladaptive behaviours predominant among young offenders committing theft crimes between the age group 18yrs to 23yrs

and (ii) to identify the familial factors which could have been the risk factor for acquiring their maladaptive behaviours.

Sample Selection and Sampling Technique

The study comprises a sample of 50 young male adults belonging to the age group between 18years to 23years. Inclusion criteria: offenders who have committed theft crimes. Offenders from Remand or under trial for having committed only theft crimes and expressed willingness for modification of their behaviour were included. Exclusion Criteria: crimes including burglary, murder, rape, incest and unwilling offenders were excluded. This offense was selected instead of others because of (i)its great prevalence,(ii) It generally marks the first commencement of criminal career.(iii) it rules out presence of great abnormalities expected in other crimes like murder, rape, incest etc., Purposive sampling technique was used to collect the data. Ex-post facto Research Design was used.

Description of the Tool

The Assessment tool Problem Behaviour Survey Schedule(PBSS) by ³(Venkatesan, 2015) consisting of 104 items was used to study maladaptive behaviours for the following 11 domains :Violent -Destructive Behaviour*, Temper Tantrum*, Misbehaviour with others*, Rebellious Behaviour*, Antisocial Behaviour* Self-injurious behaviour+, Repetitive Behaviour+, Odd Behaviour+, Hyperactivity+, Fear+, and Any other (*symbol Indicates externalizing problem behaviour).

The familial background and expectations from their parents were explored and identified by asking two open ended questions.

Reliability and Validity

Cronbach's alpha correlation coefficients of reliability between domains varied between 0.18 and 0.89. The internal consistency for overall scale was 0.55.

Statistical Analysis

Percentage analysis was done for domain analysis.

Familial factors and expectations from their parents were identified by analysing the responses given by the young offenders to the two open ended questions.

RESULT AND DISCUSSION

Table 1 Shows Frequency Scores based on Domain analysis for 50 larceny young male offenders in age group 18
to 23yrs

PBSS Domains	Freq	quency	Sco	res	ar	d In	terpr	etatio	n ba	sed	on l	PBSS	Nori	ms	Total scores ind	icating severe and clin	ial(9-10+)
	Bel	ow 5	5	-	6	7	-	8	9	- 1	0	1	0	+			
	Nor	mal	Μ	i l	d	M o	d e r	ate	S e	v e	r e	Cl	inic	a l			
V B D * n = 5 0		6		7			7			6		2		4	3		0
V B D * %	1	2	1		4	1		4	1		2	4		8	6		0
T T * n = 5 0	4	5		5													
T T * %	9	0	1		0												
M B O * $n = 50$	1	0		4		1		2		5		1		9	2		4
M B O * %	2	0		8		2		4	1		0	3		8	4		8
SIB + n = 50	2	2		6			6			6		1		0	1		6
S I B + %	4	4	1		2	1		2	1		2	2		0	3		2
R P B * n = 5 0	2	0	1		5	1		2		1			2			3	
R P B * %	4	0	3		0	2		4		2			4			6	
O B + n = 5 0	1	8		9		1		2		8			3		1		1
O B + %	3	6	1		8	2		4	1		6		6		2		2
H Y P + n = 5 0	4	5		5													
H Y P + %	9	0	1		0												
R B B * n = 5 0	2	1	1		0		9			7			3		1		0
R B B * %	4	2	2		0	1		8	1		4		6		2		0
A S B n = 5 0		5		2			8			6		2		9	3		5
A S B * %	1	0		4		1		6	1		2	5		8	7		0
F R S + n = 5 0	4	3		6			1										
F R S + %	8	6	1		2		2										
O T H n = 5 0		7		4			8			6		2		5	3		1
ОТН %	1	4		8		1		6	1		2	5		0	6		2
	$\begin{array}{c} V & B & D * & n = 5 \\ V & B & D * & \% \\ \hline T & T * & n = 5 \\ T & T * & \% \\ \hline M & B & O * & n = 5 \\ M & B & O * & 5 \\ \hline M & B & O * & 5 \\ \hline S & I & B + & 1 \\ \hline S & I & B + & 1 \\ \hline S & I & B + & 1 \\ \hline S & I & B + & 5 \\ \hline R & P & B * & 1 \\ \hline R & P & B * & 1 \\ \hline R & P & B * & 1 \\ \hline O & B + & n = 5 \\ \hline O & B + & n = 5 \\ \hline O & B + & 1 \\ \hline O & B + & n = 5 \\ \hline O & B + & 1 \\ \hline O & B + & 1 \\ \hline O & B + & 1 \\ \hline S & I \\ \hline R & P & B & 1 \\ \hline O & B + \\ \hline O & B + & 1 \\ \hline O & B + \\$	B elNon $V B D * n = 50$ $V B D * \%$ $T T * n = 50$ 4 $T T * n = 50$ 4 $T T * \%$ 9 $M B O * n = 50$ 1 $M B O * \%$ 2 $S I B + n = 50$ 2 $S I B + n = 50$ 2 $R P B * n = 50$ 2 $R P B * \%$ 4 $O B + n = 50$ 1 $O B + \%$ 4 $H Y P + n = 50$ 4 $H Y P + \%$ 9 $R B B * n = 50$ 2 $R B B * \%$ 4 $A S B n = 50$ $A S B * \%$ 1 $F R S + n = 50$ 4 $F R S + \%$ 8 $O T H n = 50$	$\begin{tabular}{ c c c c c } \hline Below 5 \\ \hline Normal \\ \hline \hline \hline Normal \\ \hline \hline \hline Normal \\ \hline $	$\begin{array}{c c c c c c c c c c c c c c c c c c c $		PBSS DomainsFrequency Scoresan Below 5Below 55-6NormalMildV B D * n=5067V B D * %121T T * n=5045T T * n=5045M B O * %20M B O * %20S I B + n=5022R P B * %40O B + n=5018O B + n=5020R P B * %40O B + %36H Y P + n=5045H Y P + n=5042A S B n=5021A S B n=5052A S B * %10F R S + m=5043G T H n=5074	PBSS Domains Frequency Scores and Integration Belows 5 - 6 7 Normal Mild Mild Mo VBD* n=50 6 7 7 VBD* 0 1 2 1 4 1 TT* n=50 4 5 5 7 7 MBO* n=50 1 0 4 1 1 0 MBO* n=50 1 0 4 1 1 1 MBO* n=50 2 0 8 2 2 6 1 SIB + n=50 2 2 6 1 1 1 1 RPB* n=50 2 0 1 5 1 RPB* 9 0 1 0 2 0 1 OB + m=50 1 8 9 1 0 1 0 RBB* <td>Below 5567NormalMildModerVBD* n=50677VBD* %12141TT* n=504551TT* %90104MBO* n=501041MBO* %2082SIB + n=502266SIB + n=502015R PB* n=502015OB + n=501891OB + %3618Q B + n=501891OB + %3619R PB* %4220NB + %3619R S B + %4220R B + %4220N S B n = 50528A S B n = 50528A S B * %104F R S + %8612O T H n = 50748</td> <td>PBSS DomainsFrequency Scores and InterpretationBelow 5567-8NormalM i 1 dModerateVBD* $n=50$677V B D * %121414T T* $n=50$45577M B O * $n=50$10412M B O * $n=50$10412M B O * $m=50$2266S I B + $m=50$2266S I B + $m=50$20151Q B + $n=50$20151Q B + $m=50$18912O B + $m=50$2110P B * $m=50$2110Q B + $m=50$2110R B B * $m=50$2110R B B * $m=50$2110R B B * $m=50$2110R B B * $m=50$528A S B $n=50$528A S B $m=50$4361F R S + $m=50$4361F R S + $m=50$748</td> <td>PBSS DomainsFrequency Scores and Interpretation basesBelow 55-67-89NormalM ildModerateSeVBD* n=506777VBD* $\%$1214141TT* n=504556TT* $\%$9010MBO* n=5010412-MBO* $\%$208241SIB + n=502266-SIB + n=50201512RPB* n=50201512OB + n=5018912-OB + n=5018912-OB + $\%$361824HYP + n=5045HYP + n=5021109-RB * n=5021109-RB B* $\%$104161FRS + n=50436122OTH n=50748622</td> <td>PBSS DomainsFrequency Scores and Interpretation basedBelow 55-67-89-1NormalM i l dModerateSeveVBD* n=506776V B D * %1214141T T * n=50455-6T T * %9010M B O * n=50104125M B O * %208241SIB + n=5022666S I B + %441212O B + n=50189128O B + n=50189128O B + %3618241H Y P + n=50455H Y P + %901097R B B * %4220181A S B n=50528661F R S + n=504361220O T H n=507486122</td> <td>PBSS DomainsFrequency Scores and Interpretation based on IBelow 55-67-89-10NormalMi IdModerateSevereVBD* n=506776V BD* %12141412TT* n=50455MBO* n=50104125M BO* %2082410SIB + n=50226666S I B + %44121212R P B* %40302420O B + n=50189128016H Y P + %90109776R B B* n=5021109716H Y P + %90109716H S B n=5021109714A S B n=505286612FR S + n=5043612212O T H n=5074861221</td> <td>PBSS DomainsFrequency Scores and Interpretation based on PBSSBelow 556789101NormalM i 1 dModerateSevereC1VBD* n=5067762V B D * %121414124T T* n=50455<!--</td--><td>PBSS DomainsFrequency Scores and Interpretation based on PBSS Normal Below 5Below 55-67-89-10NormalM i 1 dModerateSevereClinicVBD* n=5067762VBD* %121414124TT* n=50455<!--</td--><td>PBSS DomainsFrequency Scores and Interpretation based on PBSS NormsBelow 55-67-89-10+NormalM i 1 dModerateSevereClinicalVBD* n=50677624V B D* %1214141248TT* n=50455<!--</td--><td>PBSS DomainsFrequency Scores and Interpretation based on PBSS Norms Below 5based on PBSS NormsholimitBelow 556778910+NormalM i 1 dModerateSevereClinicalVBD* n=506776243V B D * %1214141248T T * n=50455<!--</td--><td>PBSS Domains Below 5Frequency Scores and Interpretation based on PBSS Norms Below 5Normal M i l d ModerateNormal SevereOlimicalVBD* n=506776243V B D * %1214141248T T * n=50455<!--</td--></td></td></td></td></td>	Below 5567NormalMildModerVBD* n=50677VBD* %12141TT* n=504551TT* %90104MBO* n=501041MBO* %2082SIB + n=502266SIB + n=502015R PB* n=502015OB + n=501891OB + %3618Q B + n=501891OB + %3619R PB* %4220NB + %3619R S B + %4220R B + %4220N S B n = 50528A S B n = 50528A S B * %104F R S + %8612O T H n = 50748	PBSS DomainsFrequency Scores and InterpretationBelow 5567-8NormalM i 1 dModerateVBD* $n=50$ 677V B D * %121414T T* $n=50$ 45577M B O * $n=50$ 10412M B O * $n=50$ 10412M B O * $m=50$ 2266S I B + $m=50$ 2266S I B + $m=50$ 20151Q B + $n=50$ 20151Q B + $m=50$ 18912O B + $m=50$ 2110P B * $m=50$ 2110Q B + $m=50$ 2110R B B * $m=50$ 528A S B $n=50$ 528A S B $m=50$ 4361F R S + $m=50$ 4361F R S + $m=50$ 748	PBSS DomainsFrequency Scores and Interpretation basesBelow 55-67-89NormalM ildModerateSeVBD* n=506777VBD* $\%$ 1214141TT* n=504556TT* $\%$ 9010MBO* n=5010412-MBO* $\%$ 208241SIB + n=502266-SIB + n=50201512RPB* n=50201512OB + n=5018912-OB + n=5018912-OB + $\%$ 361824HYP + n=5045HYP + n=5021109-RB * n=5021109-RB B* $\%$ 104161FRS + n=50436122OTH n=50748622	PBSS DomainsFrequency Scores and Interpretation basedBelow 55-67-89-1NormalM i l dModerateSeveVBD* n=506776V B D * %1214141T T * n=50455-6T T * %9010M B O * n=50104125M B O * %208241SIB + n=5022666S I B + %441212O B + n=50189128O B + n=50189128O B + %3618241H Y P + n=50455H Y P + %901097R B B * %4220181A S B n=50528661F R S + n=504361220O T H n=507486122	PBSS DomainsFrequency Scores and Interpretation based on IBelow 55-67-89-10NormalMi IdModerateSevereVBD* n=506776V BD* %12141412TT* n=50455MBO* n=50104125M BO* %2082410SIB + n=50226666S I B + %44121212R P B* %40302420O B + n=50189128016H Y P + %90109776R B B* n=5021109716H Y P + %90109716H S B n=5021109714A S B n=505286612FR S + n=5043612212O T H n=5074861221	PBSS DomainsFrequency Scores and Interpretation based on PBSSBelow 556789101NormalM i 1 dModerateSevereC1VBD* n=5067762V B D * %121414124T T* n=50455 </td <td>PBSS DomainsFrequency Scores and Interpretation based on PBSS Normal Below 5Below 55-67-89-10NormalM i 1 dModerateSevereClinicVBD* n=5067762VBD* %121414124TT* n=50455<!--</td--><td>PBSS DomainsFrequency Scores and Interpretation based on PBSS NormsBelow 55-67-89-10+NormalM i 1 dModerateSevereClinicalVBD* n=50677624V B D* %1214141248TT* n=50455<!--</td--><td>PBSS DomainsFrequency Scores and Interpretation based on PBSS Norms Below 5based on PBSS NormsholimitBelow 556778910+NormalM i 1 dModerateSevereClinicalVBD* n=506776243V B D * %1214141248T T * n=50455<!--</td--><td>PBSS Domains Below 5Frequency Scores and Interpretation based on PBSS Norms Below 5Normal M i l d ModerateNormal SevereOlimicalVBD* n=506776243V B D * %1214141248T T * n=50455<!--</td--></td></td></td></td>	PBSS DomainsFrequency Scores and Interpretation based on PBSS Normal Below 5Below 55-67-89-10NormalM i 1 dModerateSevereClinicVBD* n=5067762VBD* %121414124TT* n=50455 </td <td>PBSS DomainsFrequency Scores and Interpretation based on PBSS NormsBelow 55-67-89-10+NormalM i 1 dModerateSevereClinicalVBD* n=50677624V B D* %1214141248TT* n=50455<!--</td--><td>PBSS DomainsFrequency Scores and Interpretation based on PBSS Norms Below 5based on PBSS NormsholimitBelow 556778910+NormalM i 1 dModerateSevereClinicalVBD* n=506776243V B D * %1214141248T T * n=50455<!--</td--><td>PBSS Domains Below 5Frequency Scores and Interpretation based on PBSS Norms Below 5Normal M i l d ModerateNormal SevereOlimicalVBD* n=506776243V B D * %1214141248T T * n=50455<!--</td--></td></td></td>	PBSS DomainsFrequency Scores and Interpretation based on PBSS NormsBelow 55-67-89-10+NormalM i 1 dModerateSevereClinicalVBD* n=50677624V B D* %1214141248TT* n=50455 </td <td>PBSS DomainsFrequency Scores and Interpretation based on PBSS Norms Below 5based on PBSS NormsholimitBelow 556778910+NormalM i 1 dModerateSevereClinicalVBD* n=506776243V B D * %1214141248T T * n=50455<!--</td--><td>PBSS Domains Below 5Frequency Scores and Interpretation based on PBSS Norms Below 5Normal M i l d ModerateNormal SevereOlimicalVBD* n=506776243V B D * %1214141248T T * n=50455<!--</td--></td></td>	PBSS DomainsFrequency Scores and Interpretation based on PBSS Norms Below 5based on PBSS NormsholimitBelow 556778910+NormalM i 1 dModerateSevereClinicalVBD* n=506776243V B D * %1214141248T T * n=50455 </td <td>PBSS Domains Below 5Frequency Scores and Interpretation based on PBSS Norms Below 5Normal M i l d ModerateNormal SevereOlimicalVBD* n=506776243V B D * %1214141248T T * n=50455<!--</td--></td>	PBSS Domains Below 5Frequency Scores and Interpretation based on PBSS Norms Below 5Normal M i l d ModerateNormal SevereOlimicalVBD* n=506776243V B D * %1214141248T T * n=50455 </td

(KEY: (VBD: Violent-Destructive Behaviour; TT: Temper Tantrums; MBO: Misbehaviour with Others; SIB: Self Injurious Behaviour; RPB: Repetitive behaviours; OB: Odd Behaviours, HYP: Hyperactivity; RBB: Rebellious Behaviour; ASB:Anti-Social Behaviours; FRS: Fears; OTH: others) * indicate externalizing problem behaviours; + indicate internalizing problem behaviours)

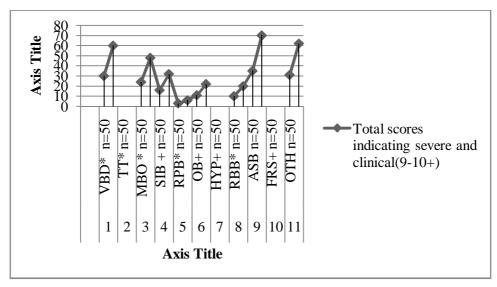


Fig 1 Frequency scores and their percentages on Domain Analysis of young offenders

The table 1 depicts the Frequency Scores and their corresponding percentage with the Interpretation based on the Norms of PBSS. The frequency percentage was found to be highest in Anti-Social Behaviour (N:35 out of 50; 70%), followed by Other Behaviours (N:31 out of 50; 62%), Violent-Destructive Behaviour(N:30 out of 50; 60%), Misbehaviour with Others(N:24 out of 50; 48%) and Self Injurious Behaviour (N:16 out of 50;32%). Frequency percentage in the severe and clinically significant levels was found to be least in Hyperactivity, Temper tantrums, Odd behaviours, Repetitive behaviours, Rebellious Behaviour and Fears domains though found to be present in mild and moderate levels.

The Externalizing problem behaviours frequency percentages were found to be higher than Internalizing problem behaviour in the severe and clinically significant levels.

 Table 2 Shows Intensity Scores based on Domain analysis for 50 larceny young male offenders in age group 18 to 23yrs

S .	. N	0	PBSS Domains	Intensity Scores I/SCS and Interpretation based on PBSS Norms									Total scores indic	ating severe and clinical(13-15+)		
				Below 8				11-12		13-14		1 5 +				
				Ν	o r m	a l	Μ	ild	Mo	lerate	Se	vere	Cli	nical		
1		•	V B D *	2		0	6		6		5		1	3	1	8
			n=50													
			V B D * %	4		0	1	2	1	2	1	0	2	6	3	6
2		•	T T * n = 5 0	5		0										
			T T * %	1	0	0										
3			M B O * $n = 50$	2		6	5		2		7		1	0	1	7
			M B O * %	5		2	1	0	4		1	4	2	0	3	4
4			SIB + n = 50	3		4	6		5		5				5	
			S I B + %	6		4	1	2	1	0	1	0			1	0
5			RPB*n=50	4		7	1		1		1				1	
			R P B * %	9		4	2		2		2				2	
6			OB + n = 50	3		9	8		2		1				1	
			O B + %	7		8	1	6	4		2				2	
7			HYP + n = 50	5		0										
			HYP+ %	1	0	0										
8		•	R B B * n = 50	4		0	7		3							
			R B B * %	8		0	1	4	6							
9			A S B n = 5 0	1		5	6		9		8		1	2	2	0
			ASB* %	3		0	1	2	1	8	1	6	2	4	4	0
1	0		FRS + n = 50	5		0										
			F R S + %	1	0	0										
1	1	•	OTH $n = 50$	1		9	6		8		9		8		1	7
			ОТН %	3		8	1	2	1	6	1	8	1	6	3	4

-(KEY: (VBD: Violent-Destructive Behaviour; TT: Temper Tantrums; MBO: Misbehaviour with Others; SIB: Self Injurious Behaviour; RPB: Repetitive behaviours; OB: Odd Behaviours, HYP: Hyperactivity; RBB: Rebellious Behaviour; ASB: Anti-Social Behaviours; FRS: Fears; OTH: others) * indicate externalizing problem behaviours; + indicate internalizing problem behaviours)

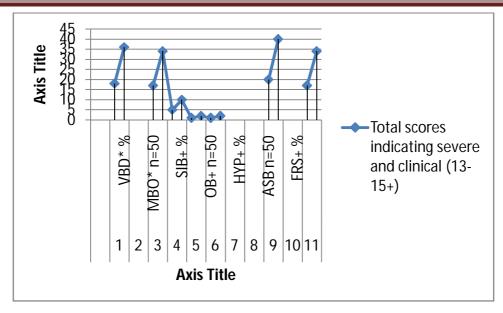


Fig 2 Intensity Scores and their percentages of Domain Analysis of young offenders

The table 2 depicts the Intensity Scores and their corresponding percentage with the Interpretation based on the Norms of PBSS.The intensity percentage was found to be highest in Anti-Social Behaviour (N:20 out of 50; 40%),followed by Violent-Destructive Behaviour(N:18 out of 50; 36%), Other Behaviours (N:17 out of 50; 34%), Misbehaviour with Others(N:17 out of 50; 34) and Self Injurious Behaviour (N:5 out of 50;10%) Intensity percentage in the severe and clinically significant levels was found to be least in Hyperactivity, Temper tantrums, Odd behaviours, Repetitive behaviours, Rebellious Behaviour and Fears domains though found to be present in lower intensity levels.

The Externalizing problem behaviours Intensity percentages were found to be higher than Internalizing problem behaviour in the severe and clinically significant levels.

	acquiring the maladapuve behaviours 5A.Expectations from mother								
S	. N	0	Expectations from mother as they expressed	No. of responses					
1			L o v e	2 2					
2			A f f e c t i o n	1 9					
3			Fulfil their needs	1 3					
4			Be caring	1 2					
5			Provide guidance	1 1					
6			A d v i c e	8					
7			C o r r e c t t h e m	8					
8			See them as Goddess	8					
9			Be happy	5					
1	0		Should not give up their wards while speaking with others	4					
1	1		Treat all their children equally	4					
1	2		Be truthful	3					
1	3		Son should take care of his mother	2					
1	4		Be friendly	1					
1	5		Should forgive	1					
			T o t a l	1 2 1					

 Table 3 A & 3 B shows the identified familial factors which could have been the risk factor for young offenders in acquiring the maladaptive behaviours 3A:Expectations from mother

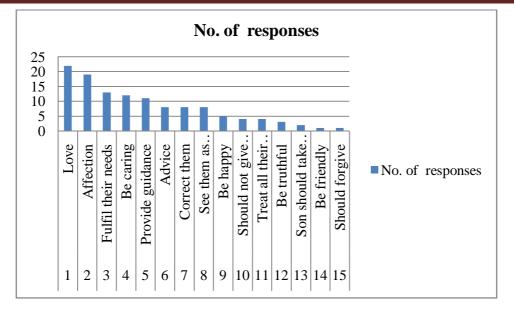


Fig 3 Expectations from mother by young male offenders

Table 3A indicated that Mothers were expected to show love and affection by 22 and 19 responses. This seems to be the predominant expectation from mothers. Followed by satisfy their needs(13), caring (12),guiding(11),Advising (8), Correct them(8), Happy(5), maintain their wards self respect(4), Treat all siblings equally(4) be trustworthy(3), Son should take care of mother(2), Be friendly and forgiving(1) are the least expectations.

			3B:Expectations from father								
S	. N	0	Expectations from fathers as they expressed	No.of responses							
1		•	Move friendly	1 3							
2		•	Should not have addiction towards alcohol or any other substances	1 3							
3			Satisfy their needs	1 0							
4		•	A f f e c t i o n a t e	9							
5		•	Should be responsible	8							
6		•	Should not be at	7							
7		•	E x p i r e d	7							
8			Be caring	6							
9			Be a role model	5							
1	0		father is like God for me	4							
1	1		Give guidance	4							
1	2		Be strict and correct us	4							
1	3		L o v e	3							
1	4		Give protection	3							
1	5		Should not give up in front of others	1							
1	6		Should not have illegal relationship	1							
1	7		Be in no cent	1							
			T o t a l	9 9							

IJSRR, 8(2) April.	- June., 2019

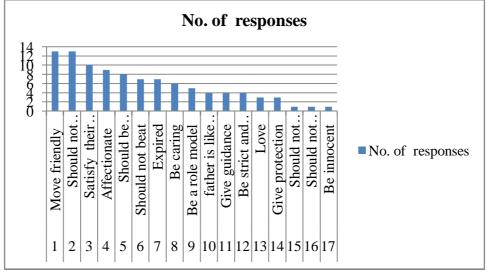


Fig 4 Graphical representation of expectations from father by young male offenders

Table 3B expresses that Fathers were expected to be friendly(13) avoid substance abuse and fights at home(13)fulfil needs(10), love and affection (9), Responsible (8), should not beat(7), expired(7),caring (6),role model(5)father is like God, be firm, guiding(4), love, protective(3),should not degrade children in front of others, avoid illegal relationship and be innocent (1) are the least expected.

FINDINGS OF THE STUDY

- The frequency percentage was found to be highest in Anti-Social Behaviour (N:35 out of 50; 70%),followed by Other Behaviours (N:31 out of 50; 62%), Violent-Destructive Behaviour(N:30 out of 50; 60%), Misbehaviour with Others(N:24 out of 50; 48) and Self Injurious Behaviour (N:16 out of 50;32%).
- Frequency percentage in the severe and clinically significant levels was found to be least in Hyperactivity, Temper tantrums, Odd behaviours, Repetitive behaviours, Rebellious Behaviour and Fears domains though found to be present in mild and moderate levels.
- The intensity percentage was found to be highest in Anti-Social Behaviour (N:20 out of 50; 40%),followed by Violent-Destructive Behaviour(N:18 out of 50; 36%), Other Behaviours (N:17 out of 50; 34%), Misbehaviour with Others(N:17 out of 50; 34) and Self Injurious Behaviour (N:5 out of 50;10%)
- 4. Intensity percentage in the severe and clinically significant levels was found to be least in Hyperactivity, Temper tantrums, Odd behaviours, Repetitive behaviours, Rebellious Behaviour and Fears domains though found to be present in lower intensity levels.
- **5.** The Externalizing problem behaviours Frequency and Intensity percentages were found to be higher than Internalizing problem behaviour in the severe and clinically significant levels.

6. The predominant expectations of the young male offenders from their parents were: Parents should be loving, caring and affectionate, followed by fulfilling their needs, parents should not abuse alcohol and fight but be responsible, role model, guide and friendly. They also expect their parents to check their maladaptive behaviours through firm parenting and not strict parenting protecting their self-respect. Lack of any of these qualities in their parents could be high risk factors for their maladaptive behaviour

CONCLUSIONS

The frequency and intensity percentages were found to be highest in Anti-Social Behaviour, followed by Other Behaviours, Violent-Destructive Behaviour, Misbehaviour with Others and Self Injurious Behaviour indicating Externalizing problem behaviours to be higher than Internalizing problem behaviour in the severe and clinically significant levels.

The predominant expectations of the young offenders from their parents were: Parents should be loving, caring and affectionate, followed by fulfilling their needs, parents should not abuse alcohol and fight but be responsible, role model, guide and friendly. They also expect their parents to check their maladaptive behaviours through firm parenting and not strict parenting protecting their self-respect. Lack of any of these qualities in their parents could be high risk factors for their maladaptive behaviour

REFERENCES

- Blanco C, Grant JE, Petry NM, et al. "Prevalence and correlates of shoplifting in the United States: results from the National Epidemiologic Survey on Alcohol and Related Conditions (NESARC)". Am J Psychiatry. 2008; 165(7):905-13
- The National Association for Shoplifting Prevention (NASP)[online]2014[cited 2019 March 15]; Available from URL:http://www.shopliftingprevention.org
- The New Dictionary of Cultural Literacy, Third Edition [online] published by Houghton Mifflin Harcourt Publishing Company, 2005 Available from: URL:https://www.dictionary.com/browse/larceny.
- 4. Thornberry, T. P., & Krohn, M. D.. Stoff et al., Handbook of antisocial behaviour: "Peers, drug use, and delinquency", 1997; 218-233.
- Stanton E. Samenow "Explanation or Excuses for Stealing?The criminal creates confusion"[Online] 2017.[Cited 2017 March 24] Available from URL: https://www.psychologytoday.com/intl/blog/inside-the-criminal-mind/201703/explanationor-excuses-stealing

- Sheila Kohler, "Why Do People Steal? What makes someone steal?"[Online] 2014 [Cited 2019March 15] Available from URL:
- 7. https://www.psychologytoday.com/us/blog/dreaming-freud/201408/why-do-people-steal.
- 8. Venkatesan S"*Manual Problem Behaviour Survey Schedule (PBSS*"), AIISH, Mysore, Psychotronics Publications. 2015; 1-11
- 9. Brown, Fred, "A Practical Study of Some Etiological Factors in Theft Behavior"
- 10. Journal of Criminal Law and Criminology, 1931; 22(2) 221-253.